# Synthesis of Highly Cross linked PMMA Nanoparticles and Their Application in Membrane and Opal Film

تحضير جسيمات النانونية لمتعدد البولي ميثيل

ميثااكريلات النانوية عالية الترابط وتطبيقاتها في

الغشاء النافذ ورقيقة العقيق

Abdullah Mohammed Ali Altaweel<sup>(3)</sup>, Nabil Abdullah Noman Alkadasi<sup>(1)(2)</sup>, Prof .Jin Tao Zhu<sup>(1)</sup>

<sup>1)</sup> Hubei Key Lab of Materials Chemistry & Service Failure, School of Chemistry & Chemical Engineering, Huazghong University of Science and Technology, Wuhan, Hubei, 430074 China.

<sup>2)</sup> Department of Chemistry, Faculty of Education and Science, Al-baida'a, University, Yemen.

<sup>3)</sup> Department of Physics, Faculty of Education and Science, Al-baida'a, University, Yemen.



ISSN : 2410-7727

# Synthesis of Highly Cross linked PMMA Nanoparticles and Their Application in Membrane and Opal Film

## Abstract :

In this study, we report a new the synthesis of method for PMMA crosslinked highly nanoparticles their and application in membrane and fabrication opal film . Cross linked PMMA nanoparticles were synthesized by using DVB as cross linker at 100 °C by soapfree emulsion polymerization . Membrane and opal film were synthesized from free PMMA nanoparticles and cross linked PMMA nanoparticles in different organic solvents. Free PMMA

linked **PMMA** and cross nanoparticles with treatment toluene gave opal film and membrane structure meanwhile treatment with THF showed only membrane structure The . **PMMA** characterization of nanoparticles and their crosslinked ,membrane and opal film were done by FSEM, TEM and U.V. **PMMA** 

Keywords:PMMANanoparticle,PMMACrossLinked ,Membrane andOpalFilm .

#### ISSN: 2410-7727

.....

الملخص :

في هذه الدراسة تقرير عن طريقة جديدة لتحضير جسيمات النانونية لمتعدد البولي ميثيل ميثااكريلات النانوية عالية الترابط وتطبيقها في الغشاء النافذ ورقيقة العقيق . الترابط لمتعدد البولي ميثيل ميثااكريلات النانوية وتحضيره بواسطة استخدام ثنائي الفينيل البنزين كرابط

عند درجة حرارة ١٠٠م بواسطة بلمرة المستحلب الصابوني الحرة.

الغشاء النافذ ورقيقة العقيق تحضيره من جسيمات النانونية الحرة لمتعدد البولي ميثيل ميثاكريلات النانوية والتشابك النانونية جسيمات لمتعدد بولي ميثيل ميثااكريلات النانوية في اختلاف المذيبات العضوية .

متعدد بولي ميثيل ميثااكريلات الحرة والنشاط والترابط بجسيمات النانوية لمتعدد بولي ميثيل ميثااكريلات لمعالجته مع الطولوين يعطي رقيقة العقيق والتركيب الغشائي، بينما المعالجة مع رباعي هيدروفيرون يعطي فقط تركيب الغشائي النافذ .

والتحاليل التي أجريت لجسيمات لمتعدد ميثيل ميثاكريلات النانوية والترابط الغشائي ورقيقة العقيق درست بواسطة أجهزة الأشعة فوق البنفسجية (U.V) وTEM, XRD .

الكلمات الرئيسة : جسيمات النانونية لمتعدد البولي ميثيل ميثااكريلات النانوية عالية الترابط، وتطبيقاتها في الغشاء النافذ ورقيقة العقيق .

.....

## Introduction :

Highly Crosslinked PMMA nanoparticles, their membrane and opal films are used in a wide variety of scientific and technological applications with high-value-added materials, such as ionexchangers, medical and chemical application as absorbents and polymer-supported catalyst[1–3]. Especially, there are strong demands for highly crosslinked polymer beads with superior heat and solvent resistance, mechanical strength to serve as a spacer for display panel, slip property improvement for plastic film and conductive balls[4–5]. The recent typical technique, which was used in the preparation of

monodispersed beads with micrometer diameter, is a dispersion polymerization [6–10]. This process is very attractive for largescale preparation of such particles. Recently, the dispersion polymerization was studied to overcome the problem of flocculation and deformation from the influence of crosslinked [9–16]. However, there are no reports on the seeded dispersion process through the monomer absorption procedure prior to polymerization in the presence of crosslinked. In this work, PMMA crosslinked was carried out with divinylbenzene (DVB).

#### Experiment :

Materials:

The monomers, including methyl methacrylate (MMA) 99.5 % , and DVB (80%) and methacrylic acid (MAA) were obtained from the Al-adadin industrial corporation (Shanghai, China) and sinopharm Chemical Reagent Co.Ltd China. Potassium persulfate as the initiator was obtained from the sinopharm Chemical Reagent Co.Ltd China .Toluene (C<sub>7</sub>H<sub>8</sub>) 92.14%,and Tetrahydrofuran (C<sub>4</sub>H<sub>8</sub>O),99.0 %, for treatement ,were obtained from Shanghai ,Lingfeng Chemical ,Reagent Co and sinopharm Chemical Reagent

Co.Ltd China . Ltd.These chemicals were used as received. Deionized water was used for the experiment.

## PMMA Synthesis :

PMMA nanoparticles were synthesized by soap-free emulsion polymerization in a three-necked flask equipped with a reflux condenser and a mechanical stirrer. A typical synthesis of poly(methyl methacrylate) (PMMA) nanoparticles is as follows:

 $20\ \mathrm{mL}$  of monomer (MMA) and  $200\ \mathrm{mL}$  water were added to the three necked

flask, and were stirred at 300 rpm under  $N_2$  gas . The mixture was refluxed , and after the mixture had boiled for 3 min, then 0.2 g potassium persulfate powder was added to the solution. Temperature of the reaction was fixed at 80  $^{\rm 0}C$ , and then reaction was stopped after 2 hours. After cooling the solution it was centrifuged at 10,000 rpm for 10 minutes to precipitate the PMMA nanoparticles and washed three times with deionized water and recycle ultrasonic and centrifuged .The PMMA nanoparticles were dried in oven at 60  $^{\rm 0}C$  for 24 hours .

## Cross-linking of PMMA nanoparticle

We found that boiling medium polymerization can also be used for the synthesis of highly cross-linked polymer nanoparticles. As these nanoparticles are stable to organic solvents, they have applications in cases when organic solvents are necessary, such as for bioanalysis. A typical synthesis of highly cross-linked PMMA nanoparticles is as follows:

25 ml monomers (MMA), 0.25 ml MAA and cross-linker 3.75 ml (DVB) were mixed together with 200 mL of deionized water in 250mL a three-necked flask equipped with a condenser and mechanical stirrer. The mixture was stirred at a speed of 300 rpm and heated to boiling point. After 5 min of boiling, 0.25 g of potassium persulfate was added. The reaction was stopped after 2

hours at 100  $^{0}$  C . PMMA cross linked nanoparticles were washed three times with deionized water and recycle ultrasonic and centrifuged .The PMMA cross-linked nanoparticles were dried in oven at 60  $^{0}$ C for 24 hours .

# Preparation of PMMA Membrane and Opal Film :

Non-cross-linked and cross-linked PMMA nanoparticles were used for the fabrication of Membrane and opal film. The Membrane as well as opal film were composed of non-cross-linked and crosslinked nanoparticles. It was found that nanoparticles with crosslinkages are 13 % stable to organic solvents such as toluene or Tetrahydrofuran (THF). In typical membrane and opal film synthesis procedure, 0.325 g PMMA nanoparticles with 0.325 g PMMA Crosslinked treated with 5 mL (Toluene or Tetrahydrofuran THF) for 3 to 7 days. The membrane and opal film structure were observed after the treatment of Toluene or Tetrahydrofuran (THF). The main reason for the formation of nonclose-packing can be ascribed to the swelling behavior of the crosslinked nanoparticles during vapour treatment [17 - 31].

## SEM Results:

Silicon wafer was cut into (  $3mm \ x \ 3mm$  ) pieces and Piranha solution [ 32] was used for cleaning Silicon wafer . Then followed by triple rinsing in ethanol with ultrasonic cleaning for 30 min then nitrogen (  $N_2$  ) was used for drying . Then small amount of sample was placed on Si wafer for SEM test .

## **TEM Tests :**

For TEM Test , a small amount of sample was dissolved in test tube and 3mL of deionized water was added to it and the solution was stirred by ultra-sonication to make sure the sample was dissolved . Then 10  $\mu$  L solutions was transferred to clean copper grid and kept for drying for TEM test.

# UV Results :

For UV results, a small amount of sample was put in test tube and then was dissolved in 3mL deionized water into the sample and the mixture was stirred by ultra-sonication to make sure the sample was uniform. Then it was transferred to cavity of spectrophotometer machine to get the test. Spectra were recorded at 400 to 750 nm.

#### **Results and Discussion :**

The FSEM photos ( A ,B and C ) show uniform structure and clear from those photos size of PMMA nanoparticles is about ....

The FSEM photos ( D and E ) crosslinked PMMA nanoparticles show uniform structure .The TEM photos ( F ,G and H ) show uniform structure, distribution .The FSEM images ( N and O ) membrane treated by Tetrahydrofuran ( THF ) show smooth surface .

The FSEM images (Q,P and S) and images of membrane treated by Toluene show smooth surface and good enhancement of smooth and good membrane .The FSEM images (T and W) and images show very clear and uniform opal film structure by treated by toluene .

Figure 1. U.V. spectra have shows maximum absorbance at 460 nm for PMMA nanoparticles.

Figure 2. U.V. spectra shows maximum absorbance at 480 nm for PMMA Crosslinked nanoparticles.

Figure 3. U.V. spectra shows maximum absorbance at 400 nm for membrane treated by Tetrahydrofuran (THF).

Figure 4. U.V. spectra showed maximum absorbance at 540 nm for Opal film treated by Toluene .

# Conclusions:

- 1. we have developed new synthesis method of soap-free emulsion polymerization for highly crosslinked PMMA Nanoparticles. By raising the emulsion polymerization temperature to the boiling point, polymer nanoparticles have been obtained in a short reaction time using a simple experimental set-up.
- 2. The FSEM and TEM images of PMMA nanoparticles showed crosslinked results have showed structure and uniform structure which is clear from Image .
- 3. The FSEM and TEM images of their membrane treated with toluene shows smooth surface and good enhancement and gives uniform opal films.
- 4. The FSEM and TEM images membrane treated with THF have given no opal structure .
- 5. U.V. Results have showed absorption at 400 -750 nm.

# Acknowledgements:

This work was supported by UNESCO/People's Republic of China (Great wall) and Al-baida'a ,University, Republic of Yemen.

**•**.....

# **Reference:**

- M.A.Awan, V.L.Dimonie , M.S.Elaasser ," Anionic Dispersion Polymerization of Styrene .II. Mehanism of Particle Formation" Journal of polymer science part A : polymer chemistry , 34 , 2651-2664 (1996).
- David Duracher, Abdelhamid Elaissari, Christian Pichot, Preparation of Poly(N-Isopropylmethacrylamide) Latexes Kinetic Studies And Characterization, Journal of Polymer Science: Part A: Polymer Chemistry, Vol. 37, 1823–1837 (1999).
- 3. Younan Xia, Byron Gates, Yadong Yin, and Yu Lu, Monodispersed Colloidal Spheres: Old Materials with New Applications, Adv. Mater., 12, No. 10,693-713(2000).
- Chia-Fen Lee, Tai-Horng Young, Yao-Huei Huang, Wen-Yen Chiu, Synthesis and properties of polymer latex with carboxylic acid functional groups for immunological studies, Polymer 41 8565–8571 (2000).
- Stephen H. Foulger, Ping Jiang, Amanda C. Lattam, Dennis W. Smith, Jr., and John Ballato , Mechanochromic Response of Poly(ethylene glycol) Methacrylate Hydrogel Encapsulated Crystalline Colloidal Arrays , Langmuir, *17*, 6023-6026 (2001).
- Leonid M. Goldenberg, Byung-Duk Jung, Jurgen Wagner, Joachim Stumpe, Bernd-R. Paulke, and Eckhard Gornitz, Preparation of Ordered Arrays of Layer-by-Layer Modified Latex Particles, Langmuir, 19, 205-207 (2003).
- W. D. Ristenpart, I. A. Aksay, and D. A. Saville, Assembly of colloidal aggregates by electrohydrodynamic flow: Kinetic experiments and scaling analysis, Physical Review E 69, 021405 (2004).
- Shin-Hyun Kim, Seog-Jin Jeon, Gi-Ra Yi, Chul-Joon Heo, Jae Hoon Choi, and Seung-Man Yang ," Optofluidic Assembly of Colloidal Photonic Crystals with Controlled Sizes, Shapes, and Structures"Adv. Mater., 20, 1649–1655 (2008).

- Yusuke Tsuda, Manami Kojima, Takaaki Matsuda, And Jae Min Oh, Soluble Polyimides Based on Long-chain Alkyl Groups via Amide Linkages, Polymer Journal, Vol. 40, No. 4, 354–366 ( 2008).
- Young-Sang Cho, Gi-Ra Yi, Jong-Min Lim, Shin-Hyun Kim, Vinothan N. Manoharan, David J. Pine, and Seung-Man Yang," Self-Organization of Bidisperse Colloids in Water Droplets, J. AM. CHEM. SOC., 127, 15968-15975 (2005).
- 11. P.A. Steward, J. Hearn , M.C. Wilkinson , " An overview of polymer latex film formation and properties "Advances in Colloid and Interface Science 86195-267 (2000).
- Zhong-Ze Gu, Hiroshi Uetsuka, Kazuyuki Takahashi, Rie Nakajima, Hiroshi Onishi, Akira Fujishima, and Osamu Sato "Structural Color and the Lotus Effect", Angew. Chem. Int. Ed. 42, No. 8,894-897(2003).
- M. Yoldi, W. Gonza Lez–Vin As, M. C. Arcos, R. Sirera, Electrophoretic deposition of colloidal crystals assisted by hydrodynamic flows ",J Mater Sci 41 2965–2969 (2006).
- Zhiqiang Sun , Bai Yang , Fabricating colloidal crystals and construction of ordered nanostructures , Nanoscale Res Lett 1:46– 56 (2006).
- R. H. Ottewill and Rachel A. Richardson, Studies of particleparticle interactions using polystyrene lattices and time-average light scattering, Colloid & Polymer Sci. 260, 708-719 (1982).
- Chad E. Reese, Carol D. Guerrero, Jesse M. Weissman, Kangtaek Lee, and Sanford A. Asher, Synthesis of Highly Charged, Monodisperse Polystyrene Colloidal Particles for the Fabrication of Photonic Crystals, Journal of Colloid and Interface Science 232, 76–80 (2000).
- Chad E. Reese and Sanford A. Asher , Emulsifier-Free Emulsion Polymerization Produces Highly Charged, Monodisperse Particles for Near Infrared Photonic Crystals ",Journal of Colloid and Interface Science 248, 41–46 (2002).


العدد (5) المجلد (10) يوليو 2015م

43

- .....
- Justin J. Bohn, Matti Ben-Moshe, Alexander Tikhonov, Dan Qu, Daniel N. Lamont, Sanford A. Asher , Charge stabilized crystalline colloidal arrays as templates for fabrication of nonclose-packed inverted photonic crystals", Journal of Colloid and Interface Science 344 298–307 (2010).
- Niranjan Yeole, Dilip Hundiwale ,Tushar Jana ," Synthesis of core–shell polystyrene nanoparticles by surfactant free emulsion polymerization using macro-RAFT agent", Journal of Colloid and Interface Science 354 506–510 (2011).
- 20. Hamid Javaherian Naghash , Rouhollah Akhtarian, and Mohammad Iravani, Synthsis and properties of polyvinyl acetate emulsion copolymers by three novel non-ionic functional polyurethane surfactants ",Korean J. Chem. Eng., 31(7), 1281-1287 (2014).
- Jung-Min Lee , Shin-Jae Kang , Soo-Jin Park , Synthesis of Polyacrylonitrile Based Nanoparticles via Aqueous Dispersion Polymerization", Macromolecular Research, 17, No. 10, 817-820 (2009).
- Jianhui Zhang , Zuo Chen, Zhenlin Wang, Weiyi Zhang, Naiben Ming "Preparation of monodisperse polystyrene spheres in aqueous alcohol system ", Materials Letters 57 4466–4470 (2003).
- M. de Dios, F. Barroso, C. Tojo, M.C. Blanco, M.A. Lopez-Quintela "Effects of the reaction rate on the size control of nanoparticles synthesized in microemulsions ",Colloids and Surfaces A: Physicochem. Eng. Aspects 270–271 83–87 (2005).
- 24. Per B. Zetterlund, Hirotomo Yamazoe, Bunichiro Yamada "Propagation and termination kinetics in high conversion free radical co-polymerization of styrene/divinylbenzene investigated by electron spin resonance and Fourier-transform near-infrared spectroscopy", Polymer, 43, 7027–7035 (2002).
- 25. Ye Liu, Lixin Wang, Caiyuan Pan " Preparation of nanospheres with polystyrene shells and cross-linked poly(methacrylamide) cores: a solution approach ", Polymer ,43 ,7063–7068 (2002).

- 26. Yeonhwa Wi, Kangseok Lee, Byung Hyung Lee, Soonja Choe, Soap-free emulsion polymerization of styrene using poly(methacrylic acid) macro-RAFT agent ", Polymer ,49, 5626– 5635 (2008).
- Pavan S. Chinthamanipeta, Shuji Kobukata, Hiromichi Nakata, Devon A. Shipp ," Synthesis of poly(methyl methacrylate)–silica nanocomposites using methacrylate-functionalized silica nanoparticles and RAFT polymerization " Polymer ,49, 5636– 5642 (2008).
- 28. Kei Sanada, Rahul Patil, Yousuke Ooyama, Jun Yano, and Yutaka Harima ," Template-free Formation of Microspheres Based on Poly(*N*-methylaniline) , Polymer Journal, 38, No. 7, 732–736 (2006).
- 29. Koji Ishizu and Narihiro Tahara , M icrosphere synthesis by emulsioncopolymerization of methyl methacrylate with poly(methacrylic acid) macromonomers ", Polymer ,37 No. 13, 2853-2856, (1996).
- 30. Koji Ishizu, Masao Yamashita and Ayako Ichimura ," Microsphere synthesis by emulsion copolymerization of methyl methacrylate with poly(acrylic acid) macromonomers ", Polymer ,38 No. 2t, 5471-5474, (1997).
- 31. Zhong-Ze Gu, Haihua Chen, Shuai Zhang, Liguo Sun, Zhuoying Xie, Yangyang Ge, Rapid synthesis of monodisperse polymer spheres for self-assembled photonic crystals ",Colloids and Surfaces A: Physicochem. Eng. Aspects 302 312–319, (2007).
- 32. Yizhi W, Cheng Z, Ye Y, Ziwen W, Weijia S, Huijie W and Xiaoliang X. Fabrication of wafer – Zize Monolayer close – packed colloidal crystals via slope self –assembly and thermal treatment. Langmuir 2013;29:14017-14023.

.....






Photo FSEM ( D and E ) of Crosslinked PMMA nanoparticles




Photo (F,G and H) TEM of PMMA nanoparticles




Photo (I,L and M) TEM of Crosslinked PMMA nanoparticles




Photo (N and O) FSEM of Membrane of PMMA & PMMA crosslinked treated THF




Photo (Q,P and S) FSEM of Membrane of PMMA & PMMA crosslinked treated Toluene

العدد (5) المجلد (10) يوليو 2015م

47

مجلة الأندلس للعلوم التطبيقية


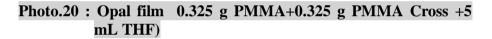


Photo (T and W) FSEM of Opal Film



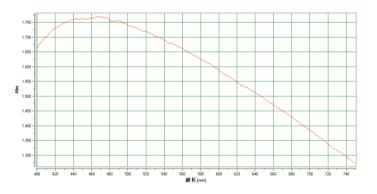


Fig .1. U.V of PMMA nanoparticles

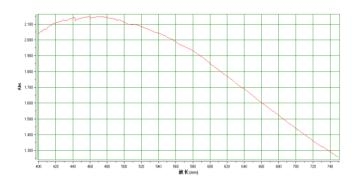


Fig.2. U.V of PMMA nanoparticles Cross linked.

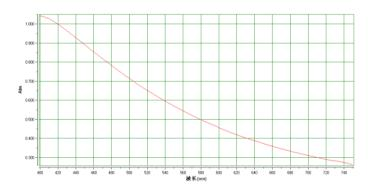


Fig.3. U.V of Membrane treated Tetrahydrofuran

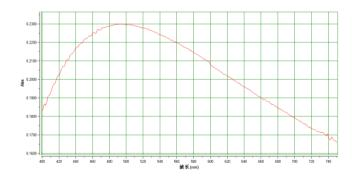


Fig .4 . U.V of Opal film treated Toluene